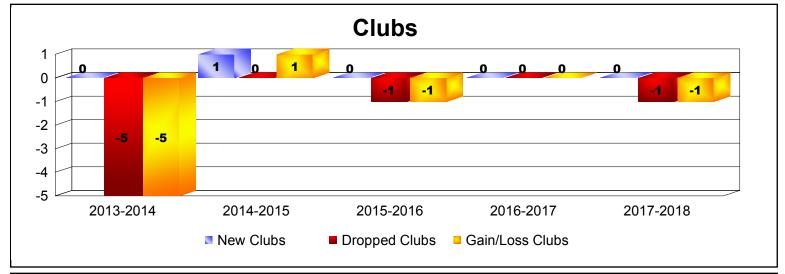
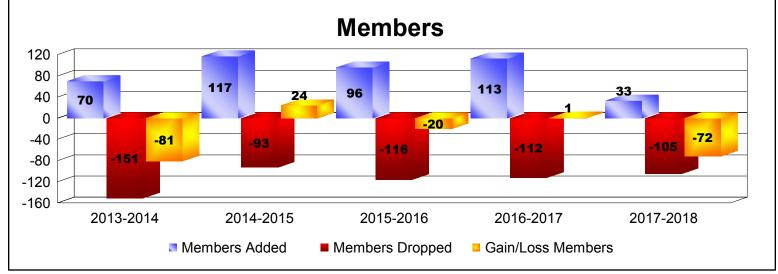
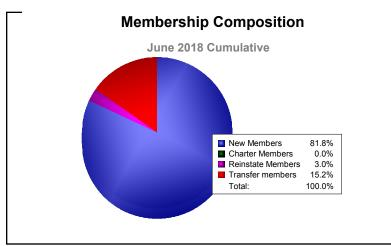
District 107 L

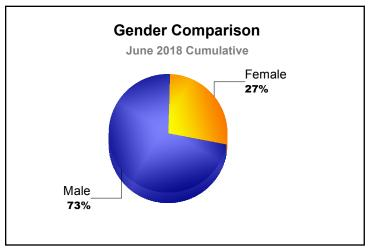
As of June 2018 Cumulative

Year	New Clubs	Dropped Clubs	Gain/ Loss Clubs	New Members	Charter Members	Reinstate Members	Transfer Members	Total Member Added	Total Members Dropped	Gain/ Loss Members
2013-2014	0	-5	-5	59	0	2	9	70	-151	-81
2014-2015	1	0	1	81	29	2	5	117	-93	24
2015-2016	0	-1	-1	78	4	2	12	96	-116	-20
2016-2017	0	0	0	86	4	0	23	113	-112	1
2017-2018	0	-1	-1	27	0	1	5	33	-105	-72
Average	0	-1	-1	66	7	1	11	86	-115	-30









MBR0065 Page 1 of 1 8/27/2018 9:22:22AM